COGNEX

 \mathbb{P}





IN-SIGHT 2000 VISION SENSORS

THE GLOBAL LEADER In Machine Vision and Industrial Barcode reading

Cognex, the world's most trusted machine vision and industrial barcode reading company.

With over one million systems installed in facilities around the world and over thirty five years of experience, Cognex is solely focused on industrial machine vision and image-based barcode reading technology. Deployed by the world's top logistics companies, manufacturers and machine builders, Cognex solutions cut costs, improve efficiencies and maximize throughput.

Smarter automation using Cognex vision and barcode reading systems means fewer errors, which equates to lower costs and higher customer satisfaction. With the widest range of solutions and largest network of vision experts to meet the most challenging applications, Cognex is the best choice to help **Build Your Vision**.





500+ CHANNEL PARTNERS

GLOBAL OFFICES IN 20+ COUNTRIES

1,000,000+ SYSTEMS SHIPPED





THE NEED FOR AUTOMATED INSPECTION

Increased throughput, higher quality, and lower costs are key drivers for automated inspection in manufacturing. Manual inspection can be slow, prone to errors, and often impossible considering the product size, lighting conditions, or line speed.

Given these factors, companies in a wide range of industries rely on vision sensors to perform simple pass/fail inspections that help ensure products and packaging are error-free and meet strict quality standards. Cognex vision sensors provide easy and reliable inspections thanks to powerful vision tools, integrated lighting, modularity, and an easy-to-use setup environment.





OTRON



N-SIGHT 2000 SERIES VISION SENSORS

The power, ease-of-use, and flexibility to solve any error-proofing application

Cognex In-Sight[®] 2000 series vision sensors combine the power of In-Sight vision systems with the simplicity and affordability of an industrial sensor. Ideal for error-proofing applications, these vision sensors set new standards for value, ease of use, and flexibility thanks to a powerful combination of proven In-Sight vision tools, simple setup, and modular design.


- Intuitive EasyBuilder[®] interface allows even novice users to achieve reliable pass/fail inspections.
- Powerful In-Sight vision tools for accurate part location, inspection, measurement, and counting.
- Small form factor, in-line, and right-angle configurations for easy mounting in tight spaces.
- Integrated lighting minimizes the need for costly external illumination.





Modular Design

The In-Sight 2000 series also includes a modular design with field changeable lights, lenses, filters and covers. The In-Sight 2000 series can be easily configured to solve a wide range of applications. An integrated, patent-pending LED ring light produces even, diffuse illumination across the entire image, minimizing the need for costly external lighting.





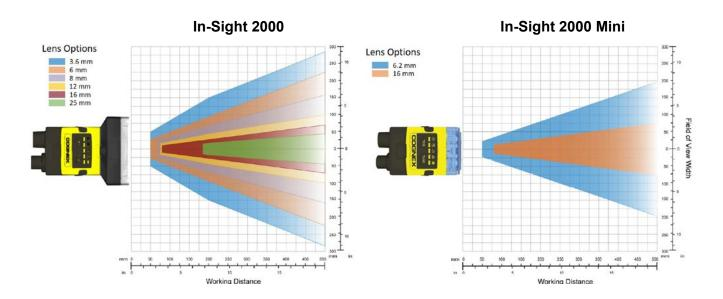
Flexible Mounting Configurations

In-Sight vision sensors can be configured for in-line and right-angle mounting installation. This modular body design provides maximum flexibility to mount in tight spaces, simplifies wiring and optical paths, and minimizes the need to design new mechanical fixtures.



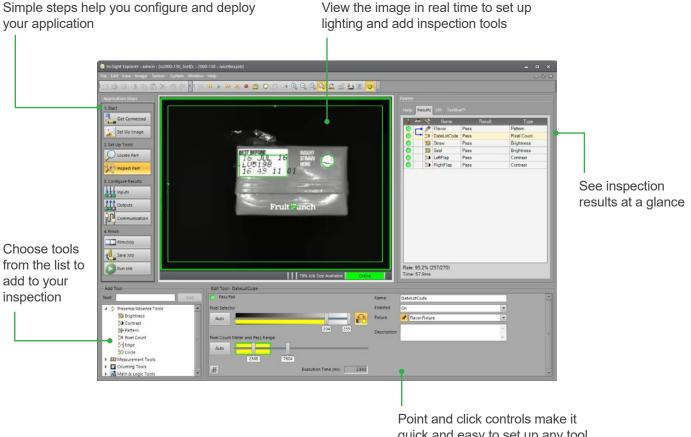
Field of View Options

In-Sight 2000 vision sensors support a wide variety of modular lens options, making it easy to choose the correct configuration for your work cell. Simply choose the desired working distance and the minimum field of view to determine the appropriate lens. This will minimize the amount of time spent choosing and troubleshooting accessories for the application.





The In-Sight Explorer[™] EasyBuilder interface provides fast, step-by-step application setup that allows even novice users to achieve extremely reliable inspection performance in nearly any production environment. Intuitive, point-and-click setup tools accomplish basic pass/fail inspections. Users can create more complex inspection applications using In-Sight vision systems in the same In-Sight Explorer interface.



quick and easy to set up any tool to achieve reliable results



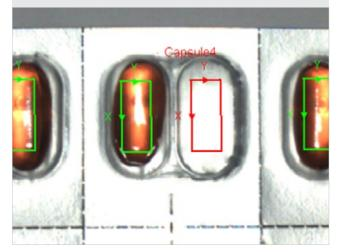
POWERFUL IN-SIGHT VISION TOOLS

The EasyBuilder interface provides access to a selection of powerful vision tools:




Pattern, edge, and circle tools locate (or fixture) the part so other vision tools can use this as a reference to complete their inspections.

Presence/absence tools




Brightness, contrast, pattern, pixel count, edge, and circle tools determine the presence or absence of a part.



Distance, angle, and circle diameter measurements verify a part's features are the correct size and in the correct position and orientation.







Counting patterns and edge features confirm the correct number of items are present on a conveyer or in a package.


ELECTRONICS










The presence of a rubber gasket attached to a molded plastic part is verified before an automated final assembly step.





The presence of a fiducial is used to verify that an integrated circuit has been soldered onto the PCB in the correct orientation.





The dial on a thermostat is checked to confirm that it is in the correct position, which helps to ensure proper installation.


AUTOMOTIVE








A fuel filter assembly is checked for the presence of an O-ring installed in the proper location before final packaging.





A wheel hub bearing is checked for the presence of quality control (QC) marks before moving to the next stage of assembly. The absence of the QC marks indicates that the hub bearing has not yet been inspected.



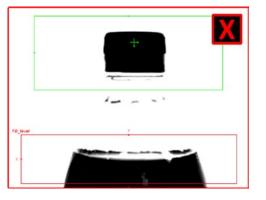


A fuel bowel gasket is inspected to verify that all 13 through holes have been punched out. A missing hole will cause the part to fail.

FOOD AND BEVERAGE









In-Sight vision sensors allow you to perform multiple inspections with each image. In this example, a bottle passes in front of the sensor, and both fill level and cap assembly are validated before the product is packaged.





A color pixel count tool verifies that the correct fruit snack flavor is present to ensure that it is packaged in the correct order.

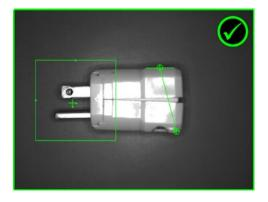


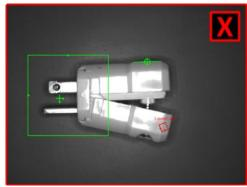


Inspections on a juice box verify that the date/lot code has been printed, confirm the safety seal is intact, check for the presence of a straw, and confirm that the flaps are fully secured.

CONSUMER PRODUCTS









The distance between the two halves of an enclosure is measured to verify that the electrical plug has been assembled correctly. An open plug will cause a failure in the downstream packaging equipment.





A pattern counting tool is used in this example to inspect the carton and to verify that the correct number of staple strips have been added.

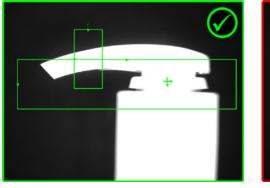


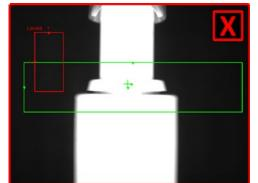


A package of light bulbs is inspected to confirm that all 4 bulbs are present and that none of the bulbs are broken.


HEALTH AND PHARMACEUTICALS









A lotion bottle is checked to confirm that the pump dispenser is in the locked position before the bottle is packed into a carton.





A shampoo bottle is inspected to confirm that the cap and bottle colors match.





A blister pack is inspected to verify that all the capsules are present after sealing.

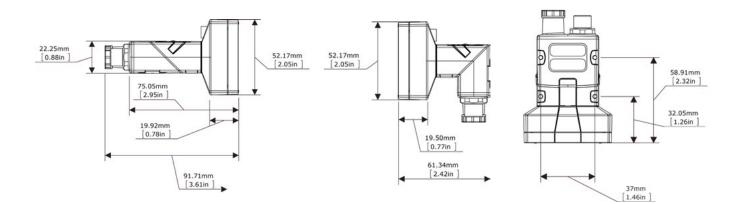
IN-SIGHT 2000 SPECIFICATIONS



		In-Sight 2000 Models							
		2000-110	2000-120	2000-130	2000-120C	2000-130C			
User Interface		In-Sight Explorer	EasyBuilder, Cognex Vis	sionView [®] PC Software a	and VisionView 900 HMI t	ouchscreen panel			
1/3" CMOS Imager		Monochrome	Monochrome	Monochrome	Color	Color			
S-Mount/M12 Lenses		8 mm (standard), optional 3.6 mm, 6 mm, 12 mm, 16 mm, 25 mm							
Image Modes	640 x 480 (standard)	\checkmark	~	✓	✓	~			
	640 x 480 (2x magnification)	×	~	\checkmark	✓	\checkmark			
	800 x 600 (2x magnification)	×	×	✓	×	~			
Lighting	Standard	Diffuse white LED ring light							
	Options		nd IR LED ring lights and and polarized light cover	Polarized light cover					
Maximum Acquisition Speed		40 fps	75 fps	75 fps	55 fps	55 fps			
Relative Processing Speed		1x	2x	2x	2x	2x			
Location Tools	Pattern	\checkmark	✓	✓	√	✓			
	Edge, Circle	×	×	✓	×	\checkmark			
Inspection Tools	Pattern	\checkmark	✓	✓	√	√			
	Pixel Count	×	Grayscale	Grayscale	Color	Color			
	Brightness & Contrast	×	✓	✓	√	√			
	Edges	×	×	✓	×	√			
Measurement & Counting Tools	Distance, Angle & Diameter	×	×	✓	×	✓			
	Patterns & Edges	×	×	~	×	~			
Communica- tions & I/O	Protocols	EtherNet/IP, PROFINET, SLMP, SLMP Scanner, Modbus TCP, TCP/IP, UDP, FTP, Telnet (Native Mode), RS-232							
	Connectors	(1) Industrial M12 Ethernet, (1) M12 Power & I/O							
	Inputs & Outputs	(1) Acquisition trigger, (1) General purpose input ² , (4) General purpose outputs ²							
Mechanical	Dimensions	In-line configuration: 92 mm (3.61 in) x 60 mm (2.38 in) x 52 mm (2.05 in) Right-angle configuration: 61 mm (2.42 in) x 60 mm (2.38 in) x 52 mm (2.05 in)							
	Weight	200 g (7.05 oz)							
	Material and Protection	Painted aluminum, IP65-rated housing							
Operating	Power	24 VDC ±10%, 48 W (2.0 A) maximum when the illumination is on							
	Temperature	0°C to 40°C (32°F to 104°F)							

¹ Maximum framerate with minimum exposure; no vision tools; and 640 x 480 image with 2x Image Magnification enabled (for 2000-120/130 models)

² (7) general purpose inputs and (8) general purpose outputs when using optional CIO-1400 I/O Expansion Module.



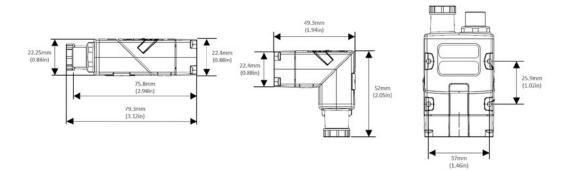
IN-SIGHT 2000 MINI SPECIFICATIONS



		In-Sight 2000 Mini Models						
		2000-110 Mini	2000-120 Mini	2000-130 Mini	2000-120C Mini	2000-130C Mini		
User Interface		In-Sight Explorer	EasyBuilder, Cognex Vis	ionView [®] PC Software a	and VisionView 900 HMI t	ouchscreen panel		
1/3" CMOS Imager		Monochrome	Monochrome	Monochrome	Color	Color		
Liquid Lens Autofocus		6.2 mm or 16 mm						
Image Modes	640 x 480 (standard)	\checkmark	~	\checkmark	✓	\checkmark		
	640 x 480 (2x magnification)	×	~	\checkmark	✓	\checkmark		
	800 x 600 (2x magnification)	×	×	\checkmark	×	✓		
Lighting	Standard	Modular red LEDs			Modular white LEDs			
	Options		/hite, blue & red LED ligh d-pass filters & polarizing	Polarized light cover				
Maximum Acquisition Speed		40 fps	75 fps	75 fps	55 fps	55 fps		
Relative Processing Speed		1x	2x	2x	2x	2x		
Location Tools	Pattern	\checkmark	~	\checkmark	√	✓		
	Edge, Circle	×	×	✓	×	✓		
Inspection Tools	Pattern	\checkmark	~	\checkmark	✓	✓		
	Pixel Count	×	Grayscale	Grayscale	Color	Color		
	Brightness & Contrast	×	~	✓	✓	\checkmark		
	Edges	×	×	\checkmark	×	\checkmark		
Measurement	Distance, Angle & Diameter	×	×	\checkmark	×	✓		
& Counting Tools	Patterns & Edges	×	×	\checkmark	×	~		
Communica- tions & I/O	Protocols	EtherNet/IP, PROFINET, SLMP, SLMP Scanner, Modbus TCP, TCP/IP, UDP, FTP, Telnet (Native Mode), RS-232						
	Connectors	(1) Industrial M12 Ethernet, (1) M12 Power & I/O						
	Inputs & Outputs	(1) Acquisition trigger, (1) General purpose input ² , (4) General purpose outputs ²						
Mechanical	Dimensions	In-line configuration: 43.1 mm (1.69 in) x 22.4 mm (0.88 in) x 64 mm (2.51 in) Right-angle configuration: 43.1 mm (1.69 in) x 35.8 mm (1.40 in) x 49.3 mm (1.94 in)						
	Weight	142 g (5 oz)						
	Material and Protection	Painted aluminum, IP65-rated housing						
Operating	Power	<3.0 W (PoE or external power)						
	Temperature	0 °C to 40 °C (32 °F to 104 °F)						

¹ Maximum framerate with minimum exposure; no vision tools; and 640 x 480 image with 2x Image Magnification enabled (for 2000-120/130 models)

² (7) general purpose inputs and (8) general purpose outputs when using optional CIO-1400 I/O Expansion Module.



BUILD YOUR VISION

2D VISION SYSTEMS

Cognex machine vision systems are unmatched in their ability to inspect, identify and guide parts. They are easy to deploy and provide reliable, repeatable performance for the most challenging applications.

- Industrial grade with a library of advanced vision tools
- High speed image acquisition and processing
- Exceptional application and integration flexibility

www.cognex.com/machine-vision

3D LASER PROFILERS

Cognex In-Sight laser profilers and 3D vision systems provide ultimate ease of use, power and flexibility to achieve reliable and accurate measurement results for the most challenging 3D applications.

- Factory calibrated sensors deliver fast scan rates
- Industry-leading vision software with powerful 2D and 3D tool sets
- Compact, IP65-rated design withstands harsh factory environments

www.cognex.com/3D-laser-profilers

IMAGE-BASED BARCODE READERS

Cognex industrial barcode readers and mobile terminals with patented algorithms provide the highest read rates for 1-D, 2-D and DPM codes regardless of the barcode symbology, size, quality, printing method, or surface.

- Reduce costs
- Increase throughput
- Control traceability

www.cognex.com/BarcodeReaders



Companies around the world rely on Cognex vision and barcode reading to optimize quality, drive down costs and control traceability.



Isotron Systems B.V. Afrikalaan 21-23 5232 BD, 's-Hertogenbosch Nederland. Tel (+31(0)736391639

www.isotron.eu

Isotron Systems BVBA Antwerpse Steenweg 45 B-2830, WILLEBROEK België. Tel (+32(0)34507045

© Copyright 2017, Cognex Corporation. All information in this document is subject to change without notice. All Rights Reserved. Cognex, In-Sight, EasyBuilder, and VisionView are registered trademarks of Cognex Corporation. Build Your Vision and In-Sight Explorer are trademarks of Cognex Corporation. All other trademarks are property of their respective owners. Lit. No. SG-EN-1217











