Advantech PAC Solutions

Integrating Control, Information Processing and Networking in a Single Controller









- Programmable Automation Controllers
- PC-based Controllers
- Remote I/O Systems
- Motion Control
- SoftLogic Software



Advantech PACs -

Integrating Control, Information Processing and Networking in a Single Controller

Over the years automation controllers have evolved to provide ever increasing control options. Today's Programmable Automation Controllers (PACs) deliver control across multiple production layers, transmitting data to software applications and helping improve decision-making on all levels. Recent advancements in controller technology allow better flexibility, information processing, network capabilities, and improved scalability. Advantech PACs provide state-of-the-art solutions for variety of industrial automation applications, from Machine Automation to SCADA.



Real-time I/O Control Suitable for Multiple Domain Applications

Currently most PC-based controllers face one major challenge, especially DIN-rail PAC systems, which is real-time I/O control. Performance is severely hampered when I/O points increase because the access time also increases, which impacts control precision as well.

Food and beverage companies face shorter production runs on a wide range of products for different vendors, while automotive companies are dealing with changes in customer preference, aggressive competition and rising fuel costs. These industries require a mix of discrete, batch, process and motion control solution. In the past, these applications had forced engineers to use multiple controllers: a PLC for discrete control, a motion controller for multi-axis control, and a distributed control system or loop controller for process applications, which has proven time consuming and costly. Advantech PACs feature the ability to handle all these tasks with a single control system.

The result is shortened development time through reusable programming tools, lower maintenance costs through reduced parts, better information sharing among applications, and fewer personnel support throughout the plant.

Information Processing and Networking Capabilities

Advantech's PAC series not only provide excellent real-time I/O control, but also another key benefit for automation applications: information processing. With the ability to perform field operations, data exchanges and valuable information collection, this series is able to execute efficient decision-making. Information processing includes data logging and analysis with storage devices like SD or CF cards, recipe management for batch control, and database exchanges through SQL and OPC. Furthermore, implementing Human Machine Interface (HMI) software enables local operation.

This improves control system networking tremendously, allowing the network to share a common protocol at the device level, control level, and information level. It provides the ability to move information from the device level to executives at the enterprise resource planning (ERP) level without new protocols or drivers.

Advantech PACs feature a PC-based architecture, delivering significant networking benefits for manufacturers by USB, RS-232, RS-422/485 and Ethernet interfaces. Users can connect to field devices through serial or USB interface to satisfy any kind of application. The Ethernet interface allows users to effectively manage I/O control and information flow throughout the manufacturing and IT enterprise. Leveraging the high computing power of Advantech PACs also allows networks to communicate seamlessly on the factory floor with other common sets of IT capabilities like video, data and telephones. Easy access to such information is critical to making decisions about the capacity of an enterprise.

Scalability

In the past, many PLCs required users to learn different programming software and specify networks depending on the size and complexity of the application. Advantech PACs, ranging from ADAM-5000 series, APAX-5000 series to APAX-6000 series, allow users to more closely match the controller to application needs without compromising functionality or learning a new control system. Such scalability reduces the headaches and high cost associated with system redesign, lack of program re-use, and re-training.

Software

Advantech PACs support software to satisfy both PC-based and PLC-based programmers. The C/C++ and .NET class library can satisfy programmers familiar with high level programming languages like C or Microsoft Visual Studio .NET, while PLC-based users can leverage KW Software Multiprog, which supports IEC-61131-3 compliant PLC programming languages. These flexible programming capabilities take PLC operations to the next level in many areas, such as communication, information processing, enterprise level database integration, and user interface development.

Contents


PAC - APAX Series	
APAX Series Overview	
PAC - ADAM Series	ī
ADAM-5000 Series Overview) : : :
Motion Control	
AMAX-2000 Series Overview	(

Software
SoftLogic Programming Software
PC-based Programming SoftwareP. 24
HMI/SCADA SoftwareP. 24
Target Applications
IC Packaging & Testing Machine
Weighing & Packaging Machine P. 27
Solar Cell Loader/Unloader Application P. 29
Expressway Tunnel Monitoring System P. 31
Energy & Equipment Management P. 33
Wind Energy Control System P. 35
Ordering Information
Ordering Information P. 37

Overview

Advantech's New Generation PAC - APAX Series

APAX series, the new PAC solution from Advantech, integrates control, information processing and networking in a single platform. By leveraging the latest automation technology, APAX series offers a unique system architecture, providing dual controllers for different tasks, same I/O with changeable controllers, and flexible I/O expansion with deterministic performance. All these features make Advantech's PAC system more reliable, scalable and flexible, satisfying various complicated control and automation applications.




Dual Controllers for Different Tasks

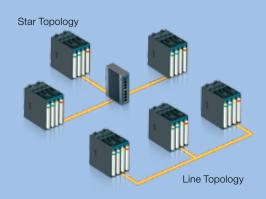


One controller focuses on I/O processing, while another controller can execute other tasks such as HMI/SCADA, database, recipe, image processing, etc. This architecture ensures system reliability since I/O processing won't be affected by other tasks.

▶ Changeable Controllers and Couplers



APAX I/O modules can combine different controllers or couplers to satisfy different applications. Using different couplers, I/O modules can link to various real-time Ethernet and fieldbus systems. It saves investment in I/O and offers scalability for future needs.



All APAX I/O modules are inserted on the backplane. Through the expansion port and Ethernet cable, different backplanes can be connected. This decentralized architecture retains high-speed data transfers, so the distributed I/O modules provide real-time performance. Almost any topology, such as line, tree or star, can be easily established. The hot swap capability is also available for remote expansion I/O modules.

Features


Flexible System Architectures - Optimized Solutions



To simplify the system configuration, Advantech's APAX series provides an easy and flexible way to setup different functions and configurations. There are multiple APAX series system combinations that can be selected to develop reliable control systems as detailed below.

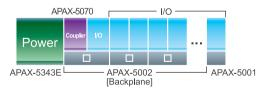
High Performance Controller

Delivers fast computation, high throughput, powerful functionality and rich connectivity like an industrial PC.



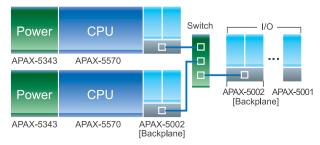
Remote I/O System

■ Links APAX-5000 I/O modules to different real-time Ethernet or fieldbus systems through couplers, making it a remote I/O system.



Backup System

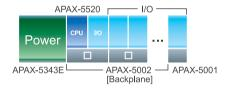
If the master controller fails, the backup controller will automatically take over control tasks.



Note: The APAX-5570 can be upgraded to APAX-5571, APAX-6572, etc.

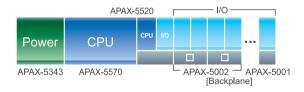
Compact Controller

 Combines PLC features (compact size, cost-effectiveness and reliability) with PC technology (local display, storage and network connectivity).

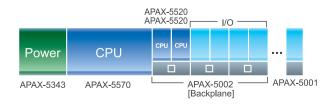


Dual Controller

 One controller concentrates on I/O processing, while another controller works on other tasks.



The dual controller architecture with I/O backup system provides double reliability for the I/O process to build a non-stop SoftLogic I/O control system.



Versatile APAX Modules - Unlimited Possibilities









System Selections

Application Ready High Performance PACs



Advantech's APAX-5570/5571/6572 series offers several high performance controllers with Intel Atom and Celeron M processors. These controllers benefit from the high throughput, openness, flexibility and connectivity brought by PC-based architectures. Contributed by excellent heat dissipation technology with no hard disks, they deliver great system reliability. Various peripheral interfaces such as LAN, USB, DVI, audio, RS-232, RS-422/485, etc, are provided. These high performance PAC controllers are suitable for many complex control applications.

Robust, Compact PACs



APAX-5520/5620 series controllers offer a compact size without fans. These controllers have no rotating parts, helping further increase system reliability. APAX-5520/5620 features a VGA interface, enabling local displays, and its RS-485 and LAN ports offer communication ability with Modbus protocol. Internal CF slot and battery backup RAM can be used for data storage. These features make APAX-5520/5620 as compact and robust as a PLC, but with enhanced displays, connectivity, and storage.

Scalable Systems with Remote I/O



For different fieldbus or real-time Ethernet networks, such as Modbus, Ethernet/IP, Profinet etc, APAX series offers different kinds of couplers for communication. Any controller or computer in the same network can access APAX I/O modules through the coupler. Not having to change I/O modules for different fieldbus or real-time Ethernet networks helps ensuring current I/O modules' investment for future demands. These couplers feature daisy-chain design, making installation easier.

Real-time Local Bus



APAX I/O local bus adopts real-time I/O access methodology to ensure deterministic control with real-time performance. Contributed by the dedicated Digital Signal Processor (DSP) which handles I/O data process without controller's CPU resource, the I/O scan rate can be maintained within 1 ms, offering time deterministic I/O. The I/O processing is running on the back-end, and controller's CPU and DSP can share data through built-in dual port RAM. All these deliver real-time performance regardless of the number of I/O points. Programmers can concentrate on their application program development, and APAX system can perform real-time I/O access automatically.

User-friendly Designs



▶ Hot Swappable, High Density I/O Modules

APAX I/O modules can communicate and obtain power through backplanes. APAX I/O modules are hot swappable, allowing them removed from or inserted on the backplane, even when the system is powered-on. Operator can replace specific I/O modules without shutting down the whole system. This significantly saves system maintenance costs.



Clamp Type Terminal Blocks

All APAX I/O modules offer detachable clamp type terminal blocks for I/O wiring. Compared to traditional screw type terminal blocks, clamp type terminal blocks can save installation time (up to 75%), and doesn't require the connection to be checked or retightened. They also have higher resistance to shock and vibration.



Easily Identifiable Modules

The front-side ID switch enables operator to change the module ID number. The power LED not only displays module power status, but also performs self diagnostic functionality. All digital modules offer channel status LED. Inserting the terminal block on the wrong module may cause module damaged. Matching the terminal block and front label with the same color can prevent from this.



Writable Labels with Wiring Information

For all I/O modules, a pluggable label gives operators the ability to write important notes on it, like channel information. The opposite side shows the wiring diagram, so operators can refer to it for wiring. This label provides convenience for maintenance and operation.

System Selections

Unique and Dedicated System with Dual Controllers

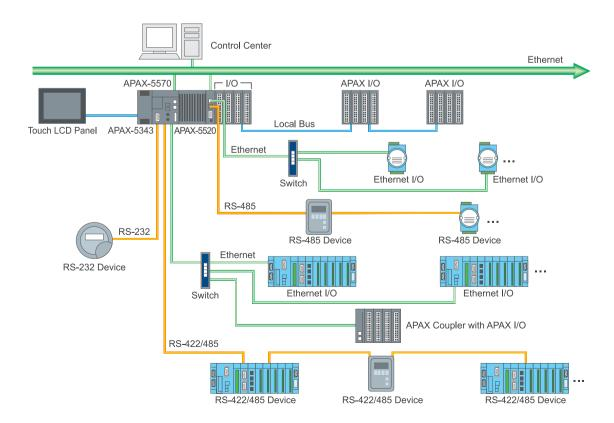


APAX series features unique system architecture, two individual controllers executing different tasks, integrated into one platform. One controller focuses on I/O control processing, while the other controller possesses high computing performance to be responsible for tasks like database, HMI/SCADA software, recipes, communication, storage, vision processing, and more.

For example, the APAX-5570 can be one controller delivering powerful computing ability and sufficient resources to execute all other tasks except I/O processing. Another controller could be the APAX-5520, concentrating on I/O control. For many control applications, I/O control is critical, and this dual controller architecture offers excellent reliability and efficiency. Regardless of what happens on the APAX-5570 (even if the operating system crashes), I/O control process is still secure.

Any application running on APAX-5570, such as HMI/SCADA software, can access data from APAX-5520 through Modbus protocol. HMI/SCADA software which supports Modbus client can link to Modbus server on APAX-5520 to get data. Advantech offers related libraries for programmers. This can save a lot of development time for communication.

System Diagram



Seliable Control System with Backup Technology

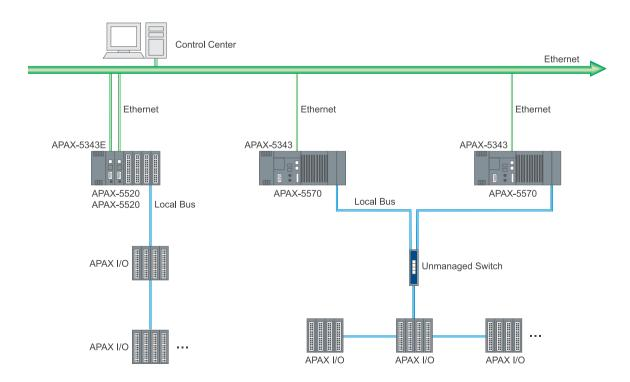


The APAX series delivers system backup functionality to significantly decrease the risk that the system will fail when the controller crashes. To leverage this, two controllers with the same control program are installed in one system. After both controllers' backup function is enabled, APAX system will automatically delegate one controller as the master controller.

The master controller will run the control program to execute the control process, while another controller (the backup controller) is put on standby. The master controller periodically sends live messages to the backup controller. If the backup controller does not receive a message from the master controller, it will automatically become the master controller and restart the control process.

If the master controller is switched, it means there was an error happening on the previous master controller. Therefore, engineers can repair or change the previous master controller and re-enable it as the backup controller. Then if the new master controller fails, the new backup controller will automatically take over the control once again. This mechanism ensures the control system will continuously run the control process.

System Diagram



Selection Guide

APAX-5000 Controllers









System		APAX-5520	APAX-5620	APAX-5570/5571	APAX-6572				
CPU		Marvel XScale P	KA270 520 MHz	APAX-5570: Intel Celeron M 1 GHz APAX-5571: Intel Celeron M 1.5 GHz	Intel Atom D510 1.66 GHz				
Memory		Flash 32 MB, S	SDRAM 64MB	512 MB DDR2 DRAM	2 GB DDR2 DRAM				
Storage		1 x CF	slot	1 x SD card slot	1 x CF slot (internal)				
Local Display		VG	iA	DVI-I	VGA				
JSB Ports		1 x US	SB 1.1	4 x USB 2.0	4 x USB 2.0				
Audio		-		Mic in, Line out	Mic in, Line in, Line out				
Cooling System		Fanl	ess	APAX-5570: Fanless APAX-5571: With Fan	Fanless				
Power Input		18 ~ 3	0 V _{DC}	18 ~ 30 V _{DC}	9 ~ 36 V _{DC}				
Diagnostics LED			Power, Battery, Run, Error		Power, IDE, LAN, Serial				
Real-time Clock			Y	es					
Watchdog Timer			Y	es					
Control Software		C/C+-		C and .NET programming environ ogic programming tool	ment				
Local Real-time I/	O Modules	32 (max.)*							
Digital I/O Points			2048 (max.)						
Analog I/O points			512 (max.)					
	LAN Ports	1	2	2	3				
Communication Ethernet)	Speed	10/100	Mbps	10/100/1000 Mbps	10/100/1000 Mbps				
,	Protocol								
	COM 1	RS-485	RS-485	RS-232	RS-232/422/485				
Damana unia atia n	COM 2	-	RS-485	RS-422/485	RS-232/422/485				
Communication Serial)	COM 3	-	-	-	-				
	CAN Bus	-	2	-	-				
	Protocol		Modbus/RTU, CANo	pen (APAX-5620 only)					
solation	Communication	2500 V _{DC} (RS-485)	$2500 V_{DC}$ (CAN & RS-485)	$2500 V_{DC}$ (RS-422/485 only)	-				
	Operating Temperature (when mounted vertically)		-10 ~ 50°C						
	Storage Temperature		-40 ~	70°C					
Environment	Relative Humidity		0 ~ 95 % (nor	n-condensing)					
	Vibration Protection	IEC 60068-2-6 1 Grms @ 5 ~ 500 Hz 2 G @ 5 ~ 500 Hz (S	(Random, operating)	IEC 60068-2-64/2-6: 2 Grms @ 5 ~ 500 Hz (Random, operating) 2 G @ 5 ~ 500 Hz (Sine, non-operating)	IEC 60068-2-64: 2 Grms @ 5 ~ 500 Hz (Random, operating)				
	Shock Protection	IEC 60068-2-27: 2	0 G @ wall mount	IEC 60068-2-27: 30 G @ wall mount	IEC 60068-2-27: 50 G @ wall mount				
Power Supply Mo	dule (Optional)	APAX-	5343E	APAX-5343	PWR-244				

^{*}APAX DI/O modules can use ID numbers 0 \sim 31, while Al/O modules and counter modules can only use ID numbers 0 \sim 15

APAX-5000 I/O Modules











Module Name		APAX-5013	APAX-5017	APAX-5017H	APAX-5018	APAX-5028
Description		8-ch RTD Module	12-ch Al Module	12-ch High Speed Al Module	12-ch Thermocouple Module	8-ch AO Module
	Al Channels	8	12	12	12	-
	Input Type*	RTD (2-wire or 3-wire)	V, mV, mA	V, mV, mA	V, mV, mA, Thermocouple	-
	Sampling Rate (Samples/second)	50 Hz filter: 8 (Total**) 60 Hz filter: 10 (Total**)	12 (Total**)	1000 (per channel)	12 (Total**)	-
	Input Resolution	16-bit	16-bit (voltage) 14 ~ 15-bit (current)	12-bit	16-bit (voltage) 14 ~ 15-bit (current, thermocouple)	-
Analog Input	Input Accuracy	±0.1 % of FSR	(0 /	±0.1 % of FSR (Voltage) ±0.2 % of FSR (Current)	(0 /	-
pac	Voltage Input	-	±150 mV, ±500 mV, ±1 V, ±5 V, ±10 V	0 ~ 500 mV, ±10 V, 0 ~ 10 V	±50 mV, ±100 mV, ±500 mV, ±1 V, ±2.5 V	-
	Current Input	-	±20 mA, 0 ~ 20 mA, 4 ~ 20 mA	0 ~ 20 mA, 4 ~ 20 mA	±20 mA, 0 ~ 20 mA, 4 ~ 20 mA	-
	Direct Sensor Input	RTD (Pt-100, Pt-200, Pt-500, Pt-1000, Balco, Ni 518)	-	-	Thermocouple (Type J, K, T, E, R, S, B)	-
	Wire Burnout Detection	All RTD range	4 ~ 20 mA	4 ~ 20 mA	4 ~ 20 mA and all Thermocouple range	-
	AO Channels	-	-	-	-	8
	Output Type*	-	-	-	-	V, mA
	Output Resolution	-	-	-	-	14-bit
	Output Accuracy	-	-	-	-	±0.1 % of FSR
Analog	Output Slew Rate	-	-	-	-	$0.7 \ V_{DC}/\mu s$ (per channel)
Output	Voltage Output	-	-	-	-	±2.5 V, ±5 V, ±10 V, 0 ~ 2.5 V, 0 ~ 5 V, 0 ~ 10 V
	Current Output	-	-	-	-	0 ~ 20 mA, 4 ~ 20 mA
	Short Circuit Protection	-	-	-	-	Yes
	Fail Safe Value	-	-	-	-	Yes
	Weight	170 g	170 g	175 g	170 g	175 g
	Operating Temperatrure		-10 ~	60°C (when mounted ver	tically)	
	Storage Temperature			-40 ~ 85°C		
	Relative Humidity (non-condensing)			5 ~ 95%		
General	Power Consumption (typical)	2.5 W @ 24 V _{DC}	4 W @ 24 V _{DC}	3.5 W @ 24 V _{DC}	3.5 W @ 24 V _{DC}	3.5 W @ 24 V _{DC}
	Isolation between channels and backplane			2500 V _{DC}		
	Power Supply Module (optional)			APAX-5343E		
user manual		online	online	online	online	online

^{*}Each cahnnel can be configured with different type and range
**Sampling rate value depends on used channel number.

Example: Using 6 channels on APAX-5017, sampling rate for each used channel will be 12/6 = 2 samples/second.

Selection Guide

APAX-5000 I/O Modules













					- 2		₩.
Module Name		APAX-5040	APAX-5045	APAX-5046	APAX-5060	APAX-5080	APAX-5082
Description		24-ch DI Module	24-ch DI/O Module	24-ch DO Module	12-ch Relay Module	4/8-ch Counter Module	8-ch Pulse Width Modulation Module
	DI Channels	24	12	-	-	4	6
	Input Type	Sink or Source Load	Sink or Source Load	-	-	Source Load	Sink or Source Load (Wet Contact
	Rated Input Voltage	$24 V_{DC}$	$24 V_{DC}$	-	-	24 V _{DC}	-
Digital Input	Input Voltage Range (signal "0")	-5 ~ 5 V _{DC}	-5 ~ 5 V _{DC}	-	-	0 ~ 3 V _{DC}	-5 ~ 5 V _{DC}
	Input Voltage Range (signal "1")	$15 \sim 30 \text{ V}_{DC}$ $-15 \sim -30 \text{ V}_{DC}$	$15 \sim 30 V_{DC}$ $-15 \sim -30 V_{DC}$	-	-	10 ~ 30 V _{DC}	$15 \sim 30 V_{DC}$ $-15 \sim -30 V_{DC}$
	Rated Input Current	4.4 mA (typical)	4.4 mA (typical)	-	-	10 mA (typical)	7.3 mA
	Input Filter	3 ms	3 ms	-	-	3 ms	3 ms
	Over Voltage Protection	Yes	Yes	-	-	Yes	-
	Channels	-	-	-	-	4 or 8 (depends on mode)	8
	Rated Input Voltage	-	-	-	-	$24 V_{DC}$	Output Voltage Range: 8 ~ 35 V _{DC}
	Input Voltage Range (signal "0")	-	-	-	-	0 ~ 3 V _{DC}	-
	Input Voltage Range (signal "1")	-	-	-	-	10 ~ 30 V _{DC}	-
Counter Input/ Pulse Width Dutput	Current	-	-	-	-	Rated Input Current (signal *1): 5 ~ 15 mA (typical)	Normal Output Current: 0.5A (per channel)
	Counting Range	-	-	-	-	32-bit + 1-bit overflow/underflow	-
	Counter Frequency	-	-	-	-	Counter Frequency: 1 MHz (max.)	Pulse Frequency: 0 ~ 30kHz
	Counter Gate and Alarm Function	-	-	-	-	Yes	-
	Over Voltage Protection	-	-	-	-	Yes	-
	DO Channels	-	12	24	12	4	6
	Output Type	-	Sink	Sink	Relay (Form A, SPST)	Sink	Sink
	Rated Output Voltage	-	24 V _{DC}	24 V _{DC}	$250~V_{AC},~30~V_{DC}$	24 V _{DC}	8 ~ 35 V _{DC}
igital Output	Rated Output Current (signal "1")	-	0.5 A	0.5 A	5 A	0.5 A	0.5 A (per channel)
	Short Circuit Protection	-	Yes	Yes	-	Yes	-
	Thermal Shutdown Protection	-	Yes	Yes	-	Yes	-
	Weight	160 g	165 g	165 g	195 g	170 g	165 g
	Operating Temperatrure			-10 ~ 60°C (when	mounted vertically)		
	Storage Temperature			-40 ~ 85°C			-40 ~ 70° C
	Relative Humidity (non- condensing)			5 ~	95%		
General (Power Consumption (typical)	2 W @ 24 V _{DC}	2.5 W @ 24 V _{DC}	2.5 W @ 24 V _{DC}	2 W @ 24 V _{DC}	2.5 W @ 24 V _{DC}	2.5 W @ 24 V _{DC}
	Isolation between channels and backplane			2500	O V _{DC}		
	Channel Status LED			Yes (per	channel)		
	Fail Safe Value	-	Yes (DO channel)	Yes	Yes	Yes (DO channel)	Yes
	Power Supply Module (optional)			APAX-	5343E		

Overview

ADAM-5000 Series



The ADAM-5000 series are suitable for basic and midlevel applications, and are designed to acquire data, and to monitor & control processes through multichannel I/O modules. Each system consists of two modular components, the system kernel (main unit) and the I/O modules. Each system is capable of handling up to four I/O module-s. The ADAM-5550, ADAM-5510E/TCP, ADAM-5510E, ADAM-5000/TCP and ADAM-5000E are capable of handling up to eight I/O modules.

Depending on the layout and the number of I/O points required, you can configure an optimum system to suit your applications.

8-slot PAC

ADAM-5550KW is designed for control tasks which need industrial PC computing performance with a PLC form factor and I/O module design.




PC-based Controllers

■ ADAM-5510 series offers 2 kinds of options, one is Ethernet-based and the other is RS-485 based.

Note: Advantech also provides optional SoftLogic controller modules

RS-485 based

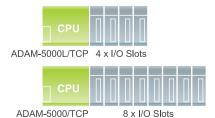


Remote I/O Systems


APAX-5510E/TCP

Based on popular fieldbus data communication structure such as RS-485 & Modbus, ADAM-5000 series offers two different DA&C systems that allow field I/O devices to easily connect to PC network applications.

Ethernet based



RS-485 based



Selection Guide

ADAM-5000 Controllers



Controller Support Table

Туре			PAC		PC-based Controller			
		ADAM-5560KW	ADAM-5510KW ADAM-5510EKW	ADAM-5510KW/TCP ADAM-5510EKW/TP			ADAM-5510M ADAM-5510E	
Function	I/O Module	7-slot Micro PAC with Intel Atom CPU	4/8-slot Softlogic Controller w/ RS-485	4/8-slot Softlogic Controller w/ Ethernet	7-slot PC-based Controller with Intel Atom CPU	4/8-slot PC-based Controller with Ethernet	4/8-slot PC-based Controller with RS-485	
	ADAM-5013	•	•	•	•	•	•	
Analog Input	ADAM-5017P	•	-	-	•	•	•	
(AI)	ADAM-5017UH	•	-	-	•	•	•	
	ADAM-5018P	•	-	-	•	•	•	
Analog Output (AO)	ADAM-5024	•	•	•	•	•	•	
Digital	ADAM-5051S	•	•	•	•	•	•	
Input (DI)	ADAM-5053S	•	-	-	•	-	-	
	ADAM-5056S	•	•	•	•	•	•	
Digital Output (DO)	ADAM-5056SO	•	•	•	•	•	•	
	ADAM-5057S	•	-	-	•	-	-	
Digital I/O	ADAM-5055S	•	•	•	•	•	•	
Relay	ADAM-5068	•	•	•	•	•	•	
Output	ADAM-5069	•	•	•	•	•	•	
Counter/	ADAM-5080	-	•	•	-	•	•	
Frequency	ADAM-5081	•	-	-	•	•	•	
	ADAM-5090	-	•	•	-	•	•	
Comm.	ADAM-5091	•	-	-	•	-	-	
	ADAM-5095	•	-	-	•	-	-	
Mation	ADAM-5202	•	-	-	•	-	-	
Motion	ADAM-5240	•	-	-	•	-	-	
SD	ADAM-5030	•	-	-	•	-	-	

Selection Guide

ADAM-5000 Remote I/O Systems









System	ADAM-5000/485	ADAM-5000E	ADAM-5000L/TCP	ADAM-5000/TCP			
Description	4-slot Distributed DA&C System for RS-485	8-slot Distributed DA&C System for RS-485	4-slot Distributed DA&C System for Ethernet	8-slot Distributed DA&C System for Ethernet			
CPU	80188	80188	RISC	RISC			
RAM	- 4 MB						
Flash ROM (User AP)	-	-	512	KB			
OS	-	-	Real-ti	me OS			
Control Software		.NET Clas	ss Libraries				
Watchdog Timer		Ye	es				
COM1/COM2)	RS-485	RS-485	RS-485 ((Modbus)			
COM3 (Programming)	TX, R>	K, GND	-	-			
I/O Slots	4	8	4	4			
Power Consumption	3	W	4.0 W	5.0 W			
Isolation							
Communication	2,500 Vpc	3,000 Vpc		1,500 Vpc 3,000 Vpc			
Communication Power		3,000	0 Vdc				
I/O Module		3,000	0 V _{DC}				
Diagnosis							
Status Display	Power, CPU, C	Communication	Power, CPU, Error Diagnostic, Communication				
Self Test		Yes, w	hile on				
Software Diagnosis		Ye	es				
Communication							
Interface	RS-232/485 (2-wire)	RS-232/485 (2-wire)	Ethe	ernet			
Speeds (bps)	1,200, 2,400, 4,800, 9,600, 192 K, 38.4 K, 57.6 K, 115.2 K	1,200, 2,400, 4,800, 9,600, 19.2 K, 38.4 K, 57.6 K, 115.2K	10 M,	100 M			
Max. Distance	4,000 feet (1.2 km)	4,000 feet (1.2 km)	100 m with	out repeater			
Data Format	Advantech protocol: N, 8, 1 Modbus protocol: N, 8, 1 N, 8, 2 E, 8, 1 O, 8, 1	Advantech protocol: N, 8, 1 Modbus protocol: N, 8, 1 N, 8, 2 E, 8, 1	TCP/IP				
Max. Nodes	128	128	Depend on	IP address			
Protocols	ADAM ASCII/Modbus Protocol	ADAM ASCII/Modbus Protocol	Modbu	us/TCP			
Remote I/O	-	-	20 nodes Mo	dbus devices			
Power Requirements		+10 ~ +	+30 VDC				
Environment							
Operating Temperature		-10 ~ 70°C ((14 ~ 158°F)				
Storage Temperature		-25 ~ 85°C ((-13 ~ 185°F)				
Humidity		5 ~ 9	95%				

Remote I/O System Support Table

Remote I/O			ADAM-5000/485	ADAM-5000E	ADAM-5000L/TCP	ADAM-5000/TCP
Function	I/O Module	Description	4-slot Distributed DA&C for RS-485	8-slot Distributed DA&C for RS-485	4-slot Distributed DA&C for Ethernet	8-slot Distributed DA&C for Ethernet
	ADAM-5013	3-ch RTD Input	•	•	•	•
	ADAM-5017	8-ch Al	•	•	•	•
	ADAM-5017P	8-ch Al w/ Independent Input Range	•	•	•	•
Analog Input (AI)	ADAM-5017H	8-ch high Speed (1K) Al	•	•	•	•
	ADAM-5017UH	8-ch Ultra high Speed (200K) Al	•	•	•	•
	ADAM-5018	7-ch Thermocouple Input	•	•	•	•
	ADAM-5018P	7-ch Thermocouple Input w/ Independent Input Range	•	•	•	•
Analog Output (AO)	ADAM-5024	4-ch AO	•	•	•	•
	ADAM-5051	16-ch DI	•	•	•	•
Digital	ADAM-5051D	16-ch DI w/ LED	•	•	•	•
Input (DI)	ADAM-5051S	16-ch Isolated DI w/ LED	•	•	•	•
	ADAM-5052	8-ch Isolated DI w/ LED	•	•	•	•
	ADAM-5056	16-ch DO	•	•	•	•
Digital	ADAM-5056D	16-ch DO w/ LED	•	•	•	•
Output (DO)	ADAM-5056S	16-ch Isolated DO w/ LED	•	•	•	•
	ADAM-5056SO	16-ch Source Type Isolated DO w/ LED	•	•	•	•
	ADAM-5050	16-ch Universal Digital I/O	•	•	•	•
Digital I/O	ADAM-5055S	16-ch Isolated Digital I/O w/ LED	•	•	•	•
	ADAM-5060	6-ch Relay Output	•	•	•	•
Relay Output	ADAM-5068	8-ch Relay Output	•	•	•	•
Juipat	ADAM-5069	8-ch Power Relay Output w/ LED	•	•	•	•
Counter/	ADAM-5080	4-ch Counter/Frequency	•	•	•	•
Frequency	ADAM-5081	4-ch High Speed Counter/ Frequency	•	•	•	•

Selection Guide

ADAM-5000 I/O Modules



Module		ADAM- 5013	ADAM- 5017	ADAM- 5017P	ADAM- 5017UH	ADAM- 5018	ADAM- 5018P	ADAM- 5024	ADAM- 5050	ADAM-5051/ ADAM-5051D/ ADAM-5051S	ADAM- 5052	ADAM- 5053S
	Resolution	16 bit	16 bit	16 bit	12 bit	16 bit	16 bit	-	-	-	-	-
	Input Channel	3	8	8	8	7	7	-	-	-	-	-
	Sampling Rate	10	10	10	200K	10	10	-	-	-	-	-
Analog Input (Al)	Voltage Input	-	±150 mV ±500 mV ±1 V ±5 V ±10 V	±150 mV ±500 mV ±15 V ±10 V ±5 V ±1 V 0 ~ 150 mV 0 ~ 500 mV 0 ~ 1 V 0 ~ 5 V 0 ~ 15 V	±10 V 0 ~ 10 V	±15 mV ±50 mV ±100 mV ±500 mV ±1 V ±2.5 V	±15 mV ±50 mV ±100 mV ±500 mV ±1 V ±2.5 V	-	-	-	-	-
	Current Input	-	±20 mA	±20 mA, 4 ~20 mA	0 ~ 20 mA 4 ~ 20 mA	±20 mA	4 ~ 20 mA	-	-	-	-	-
	Direct Sensor Input	Pt or Ni RTD	-	-	-	J, K, T, E, R, S, B	J, K, T, E,R, S, B	-	-	-	-	-
	Resolution	-	-	-	-	-	-	12 bit	-	-	-	-
Analog	Voltage Output	-	-	-	-	-	-	0 ~ 10 V	-	-	-	-
Output (AO)	Current Output	-	-	-	-	-	-	0 ~ 20 mA 4 ~ 20 mA	-	-	-	
Digital I/	Digital Input Channels	-	-	-	-	-	-	-	16 DI/O (bit-wise	16/ 16 with LED/ 16 with LED	-	32
0	Digital Output Channels	-	-	-	-	-	-	-	selectable)	-	8	-
Isolation		3,000 VDC	3,000 VDC	3,000 VDC	3,000 VDC	3,000 VDC	3,000 VDC	3,000 VDC	-	2,500 Vpc (5051S)	5,000 VRMS	2,500 VDC

Module		ADAM- 5055S	ADAM- 5056/ ADAM- 5056D	ADAM- 5056S/ ADAM- 5056SO	ADAM- 5057S	ADAM- 5060	ADAM- 5068	ADAM- 5069	ADAM- 5080	ADAM- 5081	ADAM- 5090/ ADAM- 5091	ADAM- 5095
Digital I/	Digital Input Channels	8 w/LED	-	-	-	-	-	-	-	-	-	-
O	Digital Output Channels	8 w/LED	16 w/ LED (5056D)	16 w/ LED	32	6 relay (2 form A/ 4 form C)	8 relay (8 form A)	8 power relay (form A)	-	-	-	-
	Channels	-	-	-	-	-	-	-	4	8	-	2
Counter	Input Frequency	-	-	-	-	-	-	-	5000 Hz (max)	5 Hz ~ 1 MHz max. (frequency mode) 1 MHz max. (counter mode)	-	-
(32-bit)	Mode	-	-	-	-	-	-	-	Frequency, Up/Down Counter, Bi-direction Counter	Frequency, Up/Down, Bi-direction, up, A/B Phase, Counter	-	-
COMM.	Channels	-	-	-	-	-	-	-	-	-	4	-
COIVIIVI.	Type	-	-	-	-	-	-	-	-	-	RS-232	CAN
Isolation		2,500 VDC	-	2,500 VDC	2,500 VDC	-	-	4,000 VRMS	1,000 V _{RMS}	2,500 VDC	-	1,000 VDC

ADAM-5000 Motion

Module		ADAM-5202	ADAM-5240	ADAM-5030
	Number of Axes	-	4	-
Axes	Linear Interpolation	-	V	-
	2-Axis Circle Interpolation	-	V	-
	Encoder Channels	-	4	-
	Limit Switch Input Channel	-	8	-
	Home Input Channel	-	4	-
	Emergency Stop Input Channel	-	1	-
	Slow Down Limit Switch	-	8	-
Advanced Functions	General Purpose DI Channel	-	-	-
-unctions	Servo On Output Channel	-	4	-
	General Purpose DO Channel	-	4	-
	Position Compare Event	-	V	-
	Remote Motion	V	-	-
	Remote I/O	V	-	-
	Board ID	-	-	-
Connectors	6	4 x RJ-45,	100-PinSCSI-II	-
Niring Boa	rd	-	ADAM-3952	-
Remote Sla	ave Module	AMAX-2752SY/2754SY/2756SY AMAX-2241/2242/2243	-	-
	Type	-	-	SD (Secure Digital Card)
Storage	Channel	-	-	2
	Size	-	-	2 GB (Max)
JSB	Type	-	-	V2.0 (compliant)
JOB	Channel	-	-	2
Supported	Controller		ADAM-5550KW	

Overview

Motion Control I/O Modules



Advantech's AMAX series is decentralized motion control master and slave modules. While the master module is kept in the host controller, the slave modules can be distributed so that they are next to motor drivers on the factory floor. The distance between a master card and its slave module can be up to 100 meters, and this distance is covered with a low-cost Cat 5 network cable. In addition to saving wiring costs, debugging and maintenance is also simplified.

Motion Solutions

Advantech offers three form factors with different processors and two kinds of programming tools, one is SoftLogic (KW solution) and the other is API (.Net class library solution) to meet the different requirements of motion control applications.

Advantech also has a series of slave modules, AMAX-2000 series, which includes digital input/output slave modules (AMAX-2750SY series) and AMONet motion slave modules (AMAX-2240 series).

Solution 1:

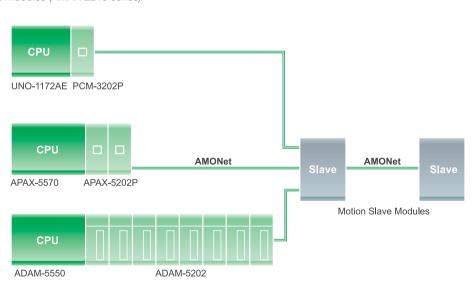
UNO-1172AE(Fanless design, Intel Atom CPU), plus motion control I/O modules

Solution 2:

APAX-5570 + APAX-5202P (PLC form factor, Intel Celeron M CPU, and 2-port AMONet Master Module), plus motion control I/O modules

Solution 3:

ADAM-5550 + ADAM-5202 (PLC form factor, GX2 CPU, 2-port AMONet Master Module), plus motion control I/O modules



Controller & Motion Control Devices

Controller	UNO-1172AE	APAX-5570	APAX-6572	ADAM-5550
SoftLogic (KW)	-	-	-	ADAM-5550KW
API (.Net class library solution)	Windows Embedded Standard	APAX-5570XPE	APAX-6572WES	ADAM-5550CE
Motion Module	PCM-3202P	APAX-5202P	APAX-5202P	ADAM-5202

Selection Guide

▶ Motion Slave Modules







Module		AMAX-2241/PMA	AMAX-2242/J2S	AMAX-2243/YS2
Description		4-axis AMONet Motion Slave Module for Panasonic Minas A	4-axis AMONet Motion Slave Module for Mitsubishi MR-J2S	4-axis AMONet Motion Slave Module for Yaskawa Sigma-II
Axes	Number of Axes	4	4	4
	Linear Interpolation	V	V	V
	2-axis Circle Intepolation	V	V	V
Advanced Functions	Encoder Channels	4	4	4
	Limit Switch Input Channels	8	8	8
	Home Input Channels	4	4	4
	Emergency Stop Input Channels	1	1	1
	Servo On Output Channels	4	4	4
	BoardID Switch	V	V	V
	Position Compare Event	V	V	V
Servo Driver	Panasonic Minas A	4	~	~
	Mitsubishi MR-J2S	~	4	~
	Yaskawa Sigma-II	~	~	4
Connectors		4 x 50-pin SCSI	8 x 20-pin SCSI	4 x 50-pin SCSI
		1 x 40-pin Terminal	1 x 40-pin Terminal	1 x 40-pin Terminal

Digital I/O Slave Modules








Module		AMAX-2752SY	AMAX-2754SY	AMAX-2756SY	
Description		32-ch Isolated Digital Input AMONet Module	32-ch Isolated Digital Output AMONet Module	16/16-ch Isolated Digital I/O AMONet Module	
Isolated DI/O	Input	Channels	32	~	16
		Isolation Voltage	2500 Vpc	~	2500 Vpc
		Input Range	Dry Contact	~	Dry Contact
	Output	Channels	~	32	16
		Isolation Voltage	~	2500 Vpc	2500 Vpc
		Output Range	~	5~30 Vpc	5~30 Vpc
		Max. Sink Current	~	150 mA	150 mA
Advanced Function	Change of State		V	~	V
	BoardID Switch		V	V	V
	Output Status Read Back		~	~	V
	Dry Contact		V	V	V
Connectors		2 x RJ45 2 x 40-pin Terminal	2 x RJ45 2 x 40-pin Terminal	2 x RJ45 2 x 40-pin Terminal	

SoftLogic Programming Software



KW MULTIPROG IEC-61131-3 SoftLogic Control Software

Key Features:

- Online program download
- Intuitive programming with a clear project structure
- · Cross-compiling: FBD, LD and IL can be cross-compiled to each other


Introduction:

Advantech's PAC solution leverages KW Multiprog and ProConOS as the development tool and SoftLogic control kernel. Users can easily leverage the control know-how into different control platforms to meet versatile automation projects needs.

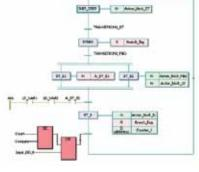
Multiprog supports all IEC 61131-3 programming languages. Depending on the task handled, your experience and company standards, you may choose one of the five standardized programming languages. You can easily achieve real-time performance without additional programing. Advantech's long-term experience in the automation industry guarantees you a sophisticated software product.

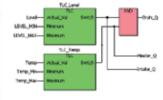
IEC-61131-3 Programming Languages

- Instruction List (IL) Structured Text (ST)
- Sequential Function Chart (SFC)
- Function Block Diagram (FBD)










Ladder Diagram (LD)



Supports PLCopen Motion Control Function Blocks

KW Multiprog also supports Motion Control Function Blocks for AMONet motion control modules which shall be applicable in the IEC 61131-3 languages with following factors in consideration:

- 1. Simplicity
- 2. Efficiency
- 3. Consistency
- 4. Universality
- 5. Flexibility
- 6. Completeness



PC-based Programming Software



C/C++ and .NET Class Libraries API for VC/C++ and .NET development environment

Key Features:

- Complete PC-based open platform
- Multiple built-in libraries for industrial tasks to shorten development time
- Various C/C++ and .NET examples for reference

Introduction:

APAX-5000 series offers a complete PC-based open platform with Application Programming Interface (API). With C/C++ libraries and .NET class libraries provided by Advantech, programmers can develop their own programs for industrial control and automation tasks, involving I/O control, communication, SQL and scheduling. Plenty of C/C++ and .NET examples save programmer learning time, helping save programmers' development and effort to shorten time to market.

HMI/SCADA Software



Advantech WebAccess Browser-based HMI/SCADA Software

Key Features:

- View, control, configure system remotely over Intranet or Internet using ordinary Web browser
- Supports vector-based graphics
- Use the open standard programming TCL, JScript or VB script

Introduction:

Advantech WebAccess is browser-based software package for human-machine interfaces (HMI) and supervisory control and data acquisition (SCADA). All the features found in conventional HMI and SCADA software packages are available in an ordinary browser including Animated Graphics Displays, Real-time Data Control, Trends, Alarms and Logs. WebAccess is based on standard Internet architecture, its basic components include SCADA Node, Project Node, Client and Thin Client.

Web-browser Client to View and Control



Using a standard Web browser, users can view and control automation equipment used in industrial, manufacturing, process and building automation systems. Data is displayed to users in real-time with dynamically updated graphics using full-motion animation.

Historical and Real-time Trending, Data Logging and Centralized Logs



Each tag is logged to a separate file on the SCADA node, and user can view the real-time and historical data from the historical trend. Besides, new tags can be added to a historical trend display without losing history of other tags. Real-time data, alarms and events from all nodes are logged to central ODBC database.

Scheduler and Report



The Scheduler provides control and changes setpoint status based on time and date. Lights, fans, and HVAC equipment are turned on and off based on the time, day of week and date. The Scheduler is also used in process control and manufacturing applications. All these schedule configurations can be modified remotely through Internet.

IC Packaging and Test Machine

Machine Automation

Integrated circuit (IC) packaging is the final stage of semiconductor device fabrication, followed by IC testing. In IC packaging and test machines, providing a total solution from wafer probes, manufacturing, packaging, and testing to module assembly is the key to success. One machine maker wanted to develop advanced process technology for IC manufacturing, including thermally enhanced packages, flip chip packages and wafer bumping. They teamed up with Advantech to create a total solution, enabling them to vertically link up activities across the manufacturing value chain



System Requirements

The goal of this solution was to create a stable, high performance, information-enabled, and open control system with a robust computing controller and local operation interface. Advantech knew the key to this project was to integrate control, information processing, open networking interface and Microsoft Window Application together, and then fulfill user's optimization control requirements.

The requirements are:

- Multi close-loop temperature control Recipe & batch control
- Optimizing control parameter within each equipment
- Motion control
- Local operation

Project Implementation



UNO-1172AE PC-based Controller with Intel Atom CPU



APAX-5570XPE
PC-based
Controller with
Intel Celeron
M CPU



APAX-5520CE PC-based Controller with Marvel XScale CPU



APAX-5520KW Micro PAC with Marvel XScale CPU



APAX-5013 8-ch RTD Module



APAX-5028 8-ch Analog Output Module



APAX-5045 24-ch Digital Input/Output Module



APAX-5202P 2-port AMONet Master Module



AMAX-2241/PMA 4-axis AMONet Slave Module for Panasonic Minas A

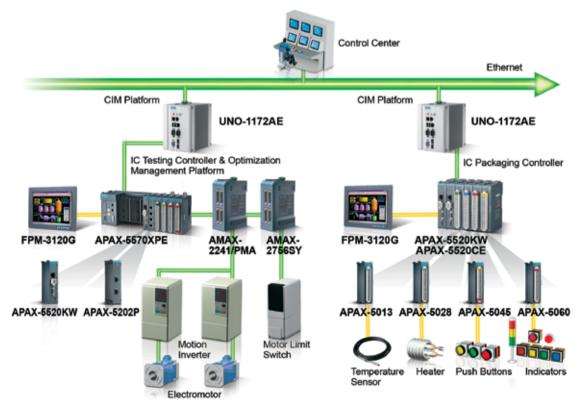
System Description

There are two systems for this application. For the IC packaging controller, Advantech PAC delivers a dual CPU architecture to execute different tasks. APAX-5520KW executes PID, sequence, batch and motion control. Another CPU module, APAX-5520CE with HMI software, provides animated displays and self diagnostic functions, which reduces labor intensity and helps increase production efficiency and quality. For the IC testing controller and optimization management platform, APAX-5570XPE connects to an HMI display (FPM-3120G touchscreen monitor here), which enables users to easily edit, modify, store and analyze the production data for fine tuning production parameters. These parameters are sent to the APAX-5520KW to perform production line optimization. This system supports a total integration solution to link to the ERP and machine makers' service center. Collecting all equipment system diagnostic information in the UNO-1172AE controller allows the machine maker to develop their own CIM software, with maintenance and production information that can respond to any situation.

Conclusion

This solution provided a complete, reliable, high performance and seamlessly integrated solution for the machine maker. The APAX system not only provided real-time control and operation, but also raw production data for analysis, statistics and management. Moreover, the versatile communication interface can easily integrate 3rd party devices and upload processed data to the supervisory level.

System Diagram



Weighing and Packaging Machine

Machine Automation

Automatic and highly accurate weighing & packaging machines are critical for many sectors, like pharmaceutical, medicine, food & beverage, jewelry, gold, silver, and more. After the weighing process, a conveyor system transports the material to the packaging system. In recent years, these automatic weighing & packing devices have started to include intelligent features such as flexible orders and more detailed production systems. One of Advantech's clients was looking to upgrade their weighing and packaging machinery with a powerful PAC to achieve high-precision driving with high-end capabilities.



System Requirements

In the past this customer had been using a PLC with a touchscreen, which was causing them a lot of problems, such as difficulty in integrating 3rd party weighing scales via communication interface, difficulty in PLC motion control and interlock control functions, and running out of memory for control and production parameters. They were looking for a powerful new PAC to realize easy expansion capabilities with simple secondary development to achieve high-precision driving with advanced features. Advantech's APAX-6571XPE and AMAX-2000 series were the ideal solution to integrate motion, networking & information processing functionality.

Project Implementation



FPM-3120G Industrial 12.1" SVGA Flat Panel Monitor



APAX-6572WES + APAX-5202P PC-based Controller with Atom CPU



AMAX-2242/J2S 4-axis AMONet Motion Slave Module for Mitsubishi MR-J2S



AMAX-2756SY 16/16-ch Isolated Digital Input/Output Slave Module



ADAM-4117 Robust 8-ch Analog Input Module with Modbus

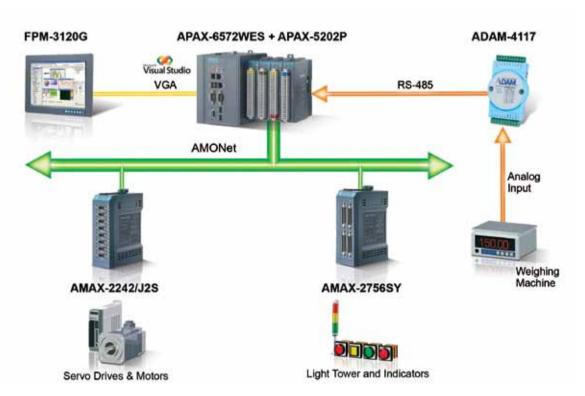
System Description

This system uses Advantech's APAX-6572WES controller and realizes complicated processing by integrating high-precision motors and high-power variable frequency drives. Combining digital input and output achieves integration and optimization of incorporated control. Through the built-in AMONet port, AMAX-2242/J2S and AMAX-2756SY can be managed by APAX-6572WES through APAX-5202P. AMAX-2242/J2S controls four Mitsubishi motors revolving the conveyer belt. AMAX-2756SY receives digital sensor signals and generates output signals to control LED indicator, buzzer, switches and buttons. To get the weight information of the object, ADAM-4117 is connected through RS-485 to measure the analog signal from the weighing-scale. FPM-3120G and its resistive touchscreen functionality complete the system with flexible HMI. AMONet has been implemented to ensure time-deterministic control with 1 ms time interval. APAX system provides C and .NET API for high-performance motion and DI/O control. Furthermore, Microsoft embedded systems allows conversion and storage between the HMI and database to be easily realized, while production data can be transmitted to the back database via Ethernet.

Conclusion

This application focuses on high accuracy measurement and motion control. By connecting APAX-6572WES with ADAM-4000 and AMONet motion modules, the system integration effort has been greatly shortened, improving both reliability and accuracy. By integrating a high-precision motor and high-speed data acquisition modules, the overall system cost has been greatly reduced as well, reducing the overall wiring & cabling cost. With the help of high speed computing, mass storage and versatile communication interfaces, the system now meets the requirements of rapid communication with high-precision weighing and quick data acquisition.

System Diagram



Solar Cell Loader/Unloader Application

Machine Automation

In the solar cell manufacturing process, cells need to be loaded into each in-line system and then unloaded after the process is complete. In order to properly handle these cells, the position control of the conveyor belt and robotic machines must be highly accurate, or there can be significant risk of damaging the cells or ruining an entire batch. Advantech PAC products helped create a solution for this complex solar cell loader/unloader project, which was aimed at reducing wiring costs and improving the reliability of communication.



System Requirements

The traditional control system for this application was highly complicated, making maintenance and troubleshooting very difficult. This customer needed a distributed motion control architecture to help increase the reliability of the communications between subsystems. In addition, the installation space was very limited, so a DIN-rail mounted controller was necessary. Other requirements are as follows:

- Real-time distributed motion control
- Flexible I/O expansion
- A simplified distributed real-time cabling infrastructure to reduce wiring
- The ability to integrate all production information into MES and CIM systems

Project Implementation



APAX-5570XPE
PC-based Controller with
Intel Celeron M 1 GHz CPU



APAX-5202P 2-port AMONet Master Module



AMAX-2243/YS2 4-axis AMONet Motion Module for Yasakwa Sigma-II



AMAX-2752SY/
AMAX-2754SY
32-ch AMONet Isolated Digital Input/Output Slave Module

System Description

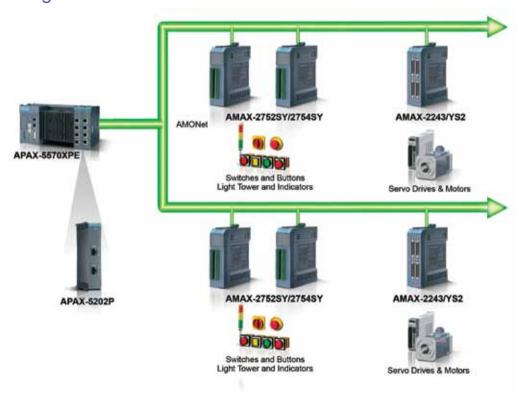
Advantech provided the AMAX-2243/YS2 to control the conveyer belt and the solar cell lifting mechanisms. A junction cable and wiring terminal board was also provided to allow the AMAX-2243/YS2 to connect with a Yaskawa servo motor. The AMAX-2752SY/2754SY are used to integrate all light indicators, switches and buttons. The APAX-5570XPE is the main controller for this project. It communicates with the solar cell process controller and issues the motion control commands to the AMAX-2000 slave I/O modules. All the production information is also stored here for further integration into MES and CIM systems.

Conclusion


High speed capabilities with accurate position control are the key to efficient performance on a semi-conductor production line. Leveraging the flexibility of a decentralized motion control system is the best way to meet the strict demands of this kind of application. Advantech's PAC solution with AMONet is the best solution able to increase performance by simplifying the system architecture and replacing the centralized motion control architecture with a decentralized motion control solution.

This new system is easier to maintain and troubleshoot. In the past, this customer needed to stop production and open the chassis of their machine to maintain the plug-in motion control and DAQ cards, which is not necessary any longer with this APAX-5000 solution.

System Diagram



Expressway Tunnel Monitoring System Transportation



System Requirements

Tunnels can be classified into four categories by length: short tunnels (L<250m), middle long tunnels (250m<L<1000m), long tunnels (1000m<L<3000m) and super long tunnels (L>3000m). The longer the tunnel, the more monitoring devices are needed. According to the sub-systems, the tunnel monitoring system can be divided into: the lighting system, a ventilating system, traffic guidance system, CCTV system, fire alarm system, fire control system, emergency telephone system, broadcasting system, and additional tertiary tasks. The tunnel monitoring system can be classified into four groups by device: testing devices, controlling devices, display devices and communication devices. Testing devices include fire-alarm probes, vehicle detectors, COVI, visibility sensors, and wind sensors. Controlling devices include a traffic area controller, illuminated area controller, and ventilated area. Display devices include a computer workstation, large-scale monitor, and solar alarm. Finally the communication devices include switches, hubs, serial signal transmission equipment, optical transmitter and receiver.

Project Implementation



EKI-7659C 8+2G Combo Port Gigabit Managed Redundant Industrial Ethernet Switch



APAX-5343E
Power Supply for
APAX Expansion
Modules



APAX-5520KW Micro PAC with Marvel XScale CPU



APAX-5017 12-ch Analog Input Module



APAX-5018 12-ch Thermocouple Input Module



APAX-5040 24-ch Digital Input Module



APAX-5060 12-ch Relay Output Module

▶ System Description

Instrument

Sensor

The zone controllers are used to collect information from field testing devices, process the information and send the information to the local control center. Control commands from the local control center are then sent to the zone controllers in order to directly control the corresponding devices. If the connection between the local control center and zone controllers is broken, the zone controllers can independently control field devices. Therefore, the zone controllers must be highly reliable. Advantech PAC is used as tunnel monitoring zone controller (APAX-5520KW). It supports backup functionality. Each controller offers serial port to communicate with other industrial devices. APAX high-performance I/O modules could meet signal processing commands of monitoring system. Every module is stacked and provides multiple functionality and program capacity, and is easy to detach and maintain.

Conclusion

APAX-5520KW can be simply used as the backup zone controller, concentrating on I/O process. In this way, it will not be disturbed by any other task and will achieve the most efficient and real-time control capability. APAX-5570XPE/5571XPE installed at central control room can process other tasks, such as HMI/SCADA, process, database, data log and communication with other systems. This architecture ensures system reliability, because APAX-5520KW could continuously implement I/O tasks without disturbing by other tasks running on APAX-5570XPE/5571XPE.

System Diagram Local Control Center APAX-5570XPE/5571XPE EKI-7659C Redundant Ring Zone Controller Tunnel 3 APAX-5520 APAX-5520 APAX-5017 APAX-5018 APAX-5040 **APAX-6343E** (Master) (Slave) Visibility Traffic Broadcasting Lighting Fire Alarm Temperature Smoke Sensor Ventilation

Energy & Equipment Management

Facility Management and Control

Energy issues are becoming more important as our natural energy resources gradually deplete. Many enterprises, manufacturers, stores, and even governments are trying their best to optimize energy management to reduce costs. Advantech's PAC solution combines powerful integration capabilities with robust hardware to provide solutions for any energy management system. This solution is suitable to save operation costs for chain stores and enterprises of all kinds.



System Requirements

Chain stores with efficient energy management systems have proven there can be a significant amount of annual savings in operating costs. The key to implementing these systems is implementing powerful controllers, robust communications and open architectures. HVAC, gas meters, water meters, lighting control, and video security are integrated. The openness of PC technology has driven system integrators to adopt management systems with open platforms. This means that they can flexibly choose or build their own energy saving software under popular Microsoft platforms, as long as the hardware provided is capable of delivering data between hundreds of chain stores and the central monitoring station.

Project Implementation



Advantech WebAccess Browser-based HMI/SCADA Software



FPM-3120G 12.1" SVGA Industrial Monitor with Resistive Touchscreen



APAX-6572WES
PC-based
Controller with
Intel Atom CPU



EKI-2525 5-port Unmanaged Ethernet Switch



APAX-5520KW Micro PAC with Marvel XScale CPU



APAX-5017 12-ch Analog Input Module



APAX-5045 24-ch Digital Input/Output Module



APAX-5060 12-ch Relay Output Module

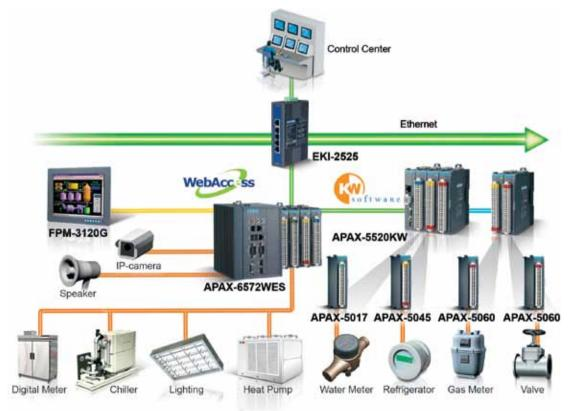
System Description

This energy management system can be easily achieved through Advantech's APAX-5000 series. APAX-5000 delivers a new architecture, providing two individual controllers for different tasks. APAX-5520KW, running KW IEC-61131-3 I/O SoftLogic, performs many data acquisition and control functions, acting as a centralized measuring and control system. Contributed by the APAX-5000's flexible topology, many different kinds of I/O modules can be installed in different locations to read data from sensors and equipment, and controlled by the APAX-5520KW remotely (including utility temperatures, humidity, sunlight and more). Data from power consumption devices can also be read. All necessary data can be transferred to APAX-6572WES, which performs energy optimization based on the Advantech's WebAccess HMI/SCADA software, as well as communicates with the control center and IP camera for video surveillance. APAX-5000 series' architecture separates I/O process control from HMI/SCADA, making the system more reliable, and ensuring I/O processes won't be affected by HMI/SCADA software tasks.

Conclusion

Advantech's APAX-5000 series offers a unified and open platform to satisfy demands for applications of this type. It decreases system integration difficulty, allowing engineers to easily integrate communication, HMI/SCADA, database and control in a short amount of time through a standard development environment. Another important feature is the hot swap functionality, allowing I/O modules to be replaced while the system is running. It helps saving system maintenance costs and increasing system reliability.

System Diagram



Wind Energy Control System

Power & Energy

Distributed Energy Resource (DER) systems are small-scale power generation technologies (typically in the range of 3 kW to 10,000 kW) used to provide an alternative to or an enhancement of traditional electric power systems. Wind energy is one of the major power sources for DER, especially for standalone power generators within a smart grid system. One of Taiwan's leading smart grid projects is working to integrate wind energy systems to develop a complete system with an excellent cost/performance ratio. They turned to Advantech for a solution which could deliver pitch control, hydraulic system monitoring and wind turbine control.

System Requirements

To provide easy maintenance and accessibility through the web, our client needed a dedicated HMI device able to manipulate the wind control system from the tower base and provide real-time monitoring capabilities. Furthermore, the integrator required a reliable and compact PAC controller that could receive wind speed/direction analog signals from an anemometer to direct the nacelle and rotor blade in order to catch the optimal wind direction. They also wanted to program a pitch control algorithm using SoftLogic to slow the blades from moving too fast in the event of high winds or abnormal vibrations from the wind tower. Furthermore the relative devices used in such kind application utilize CANopen as the standard communication protocol, so compatibility with the software was important.

Project Implementation



WebView-1270 12.1" Web-enabled HMI with Intel® Celeron® M



APAX-5620KW Micro PAC with Marvel XScale CPU and CAN



APAX-5017H 12-ch High Speed Analog Input Module



APAX-5013 8-ch RTD Module



APAX-5060 12-ch Relay Output Module



APAX-5045 24-ch Digital Input/Output Module



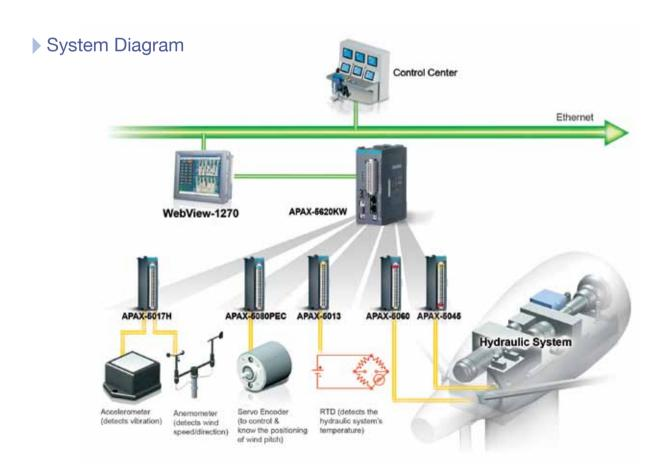
APAX-5080 4-ch AB Encoder Input Module

System Description

APAX-5521KW combined with APAX I/O modules were integrated into the wind control system to provide optimum control. As a powerful PAC controller with embedded KW SoftLogic, APAX-5620KW is the best platform to provide real-time deterministic execution of complicated pitch control application. Furthermore, it takes advantage of one CANopen interface and one LAN ports to offer communication ability with other devices. The APAX-5080PEC high-speed counter module provides accurately encoded A/B/Z signals from wind yaw and rotor blades. Through APAX-5060, 12 channel relay output can be connected to the hydraulic system to control the yaw and rotor blades.

Conclusion

Electrical rotor blade adjustment has come to be a standard feature for modern wind energy plants. Not only does it offer significant advantages for the pitching systems, but also ensures the wind turbine operates at optimum yield under all weather conditions. Advantech APAX offers an integrated, scalable and modular control system for this wind turbine control system.



Ordering Information

ADAM Series	
Programmable Auto	mation Controller (PAC)
ADAM-5550KW MPROG-BAS33 MPROG-ADV33 ADAM-5510KW MPROG-BAS33 ADAM-5510KW/TCP MPROG-BAS33 KW ADAM-5510EKW/TP MPROG-BAS33 KW	Micro PAC w/ GX2, KW, 8-slot KW Multiprog Basic v3.3 (128 bytes I/O) KW Multiprog Advanced v4.6 (64 kbyte I/O) 4-slot PC-based SoftLogic Controller KW Multiprog Basic v3.3 (128 bytes I/O) 4-slot Ethernet-enabled SoftLogic Controller Multiprog v3.3 for WinNT/2K/XP (128-byte I/O) 8-slot Ethernet-enabled SoftLogic Controller Multiprog v3.3 for WinNT/2K/XP (128-byte I/O)
PC-based Controlle	r
ADAM-5550CE ADAM-5510/TCP ADAM-5510E/TCP ADAM-5510M ADAM-5510E ADAM-5000L/TCP ADAM-5000/TCP ADAM-5000/485 ADAM-5000E	8-slot PC-based Controller w/ GX2 CPU 4-slot PC-based Controller w/ Ethernet 8-slot PC-based Controller w/ Ethernet 4-slot PC-based Controller w/ RS-485 8-slot PC-based Controller w/ RS-485 4-slot Ethernet-based Distributed DA&C System 8-slot Ethernet-based Distributed DA&C System 4-slot Distributed DA&C System for RS-485 8-slot Distributed DA&C System for RS-485
Communication	
ADAM-5090 ADAM-5091 ADAM-5095	4-port RS-232 Module 4-port RS-232 Module w/ Share Interrupt 2-port CAN Module w/ Isolation Protection
Analog Input	
ADAM-5013 ADAM-5017 ADAM-5017P ADAM-5017UH ADAM-5018 ADAM-5018P	3-ch RTD Input Module 8-ch Analog Input Module w/ Ind. Input Range 8-ch Analog Input Module w/ Ind. Input Range 8-ch Ultra High Speed Analog Input Module 7-ch Thermocouple Input Module 7-ch Thermo. Input Module w/ Ind. Input Range

A sala a O i i	
Analog Output	
ADAM-5024	4-ch Analog Output Module
Digital Input	
ADAM-5050 ADAM-5051 ADAM-5051D ADAM-5051S ADAM-5052 ADAM-5053S ADAM-3920 PCL-10220	16-ch Universal Digital Input/Output Module 16-ch Digital Input Module 16-ch Digital Input Module w/ LED 16-ch Isolated Digital Input Module w/ LED 8-ch Isolated Digital Input Module 32-ch Digital Input Module 20-pin Flat Cable Wiring Board 40-pin IDC to two 20-pin IDC cable, 1 m
Digital Output	
ADAM-5056 ADAM-5056D ADAM-5056S ADAM-5056SO ADAM-5057S ADAM-3920R PCL-10220 ADAM-5060 ADAM-5068 ADAM-5069	16-ch Digital Output Module 16-ch Digital Output Module w/ LED 16-ch Sink Type Iso. DO Module w/ LED 16-ch Source Type Iso. DO Module w/ LED 32-ch Digital Output Module 20-pin Flat Cable Wiring Relay Board 40-pin IDC to two 20-pin IDC cable, 1 m 6-ch Relay Output Module 8-ch Relay Output Module 8-ch Power Relay Output Module w/ LED
Digital Input/Output	
ADAM-5055S	16-ch Isolated Digital I/O Module w/ LED
Counter/Frequency	
ADAM-5080 ADAM-5081	4-ch Counter/Frequency Module 4-ch High Speed Counter/Frequency Module
Specific Modules	
ADAM-5202 ADAM-5240 ADAM-5030	2-port AMONet Master Module 4-axis Stepping/Pulse Servo Motor Control Module 2-slot SD Storage Module
Power Supply	
PWR-242 PWR-243 PWR-244	DIN-rail Power Supply Panel Mount Power Supply Panel Mount Power Supply

APAX Series			
Controller			
APAX-6572 APAX-5570 APAX-5571 APAX-5520CE APAX-5520KW APAX-5620CE APAX-5620KW	PAC with Intel Atom D510 CPU PAC with Intel Celeron M 1 GHz CPU PAC with Intel Celeron M 1.5 GHz CPU PAC with Marvel XScale CPU, WinCE PAC with Marvel XScale CPU, KW PAC with Marvel XScale CPU, CAN, WinCE PAC with Marvel XScale CPU, CAN, KW		
Communication	and Coupler		
APAX-5090P APAX-5095P APAX-5070 APAX-5071 APAX-5072	4-port RS-232/422/485 Comm. Module 2-port CANopen Module Modbus/TCP Communication Coupler Profinet Communication Coupler Ethernet/IP Communication Coupler		
Analog Input	0.1.070.44.14		
APAX-5013 APAX-5017 APAX-5018 APAX-5017H	8-ch RTD Module 12-ch Analog Input Module 12-ch Thermocouple Input Module 12-ch High Speed Analog Input Module		
Analog Output			
APAX-5028	8-ch Analog Output Module		
Digital Input			
APAX-5040	24-ch Digital Input Module		
Digital Output			
APAX-5046 APAX-5060	24-ch Digital Output Module 12-ch Relay Output Module		
Digital Input/Out	put		
APAX-5045	24-ch Digital Input/Output Module		
Counter/Frequency			
APAX-5080 APAX-5082	4/8-ch High Speed Counter Module 8-ch Pulse Width Modulation Module		
Power Supply			
APAX-5343 APAX-5343E	Power Supply for APAX-5570 Series Power Supply for APAX Expansion Module		
Backplane			
APAX-5001 APAX-5002 APAX-5002L	1-slot Backplane Module 2-slot Backplane Module with RJ-45 port 2-slot Backplane Module		

Motion Control - A	MAX Series
Motion Slave	
APAX-5202P	2-port AMONet Master Module
Motion Slave	
AMAX-2241/PMA AMAX-2242/J2S AMAX-2243/YS2	4-axis AMONet Motion Module for Panasonic Minas A 4-axis AMONet Motion Module for Mitsubishi MR-J2S 4-axis AMONet Motion Module for Yaskawa Sigma-II
Digital Input/Outp	ut Slave
AMAX-2752SY AMAX-2754SY AMAX-2756SY	32-ch Isolated Digital Input AMONet Module 32-ch Isolated Digital Output AMONet Module 16/16-ch Isolated Digital I/O AMONet Module
Accessories	
PCL-10220M-2 PCL-10150M-2 ADAM-3940	20-pin SCSI Cable, 2 m 50-pin SCSI Cable, 2 m Wiring Board for AMAX-2240 Series

Software				
KW Multiprog				
MPROG-PRO535E	KW Multiprog Pro v5.35			
Advantech WebAccess				
WebAccess-70-AE	WebAccess V7.0 Software Suit Package			
968W0070P0	WebAccess 150 tags control file (Professional)			
968W0070P1	WebAccess 300 tags control file (Professional)			
968W0070P2	WebAccess 600 tags control file (Professional)			
968W0070P3	WebAccess 1200 tags control file (Professional)			
968W0070P4	WebAccess 5000 tags control file (Professional)			
968W0070P5	WebAccess 20K tags control file (Professional)			
968W0070P6	WebAccess 99K tags control file (Professional)			

Regional Service & Customization Centers

China Kunshan 86-512-5777-5666

Taiwan Tainei 886-2-2792-7818 **Netherlands** Findhoven 31-40-267-7000

Poland Warsaw 48-22-33-23-740/ 741 1-408-519-3898

USA/ Canada Milpitas, CA

Worldwide Offices

Cra	2404	Ch	ina
Grea	aler	CII	IIIa

800-810-0345 China

Beijing 86-10-6298-4346 Shanghai 86-21-3632-1616 Shenzhen 86-755-8212-4222 Chengdu 86-28-8545-0198 Hong Kong 852-2720-5118

Taiwan 0800-777-111

Rueiguang 886-2-2792-7818 Yang Guang 886-2-2792-7818 Xindian 886-2-2218-4567 Taichung 886-4-2378-6250 Kaohsiung 886-7-229-3600

Asia Pacific

Japan 0800-500-1055 Tokyo 81-3-6802-1021 81-6-6267-1887 Osaka

080-363-9494 Korea

82-2-3663-9494 Seoul

Singapore

Singapore 65-6442-1000

Malavsia 1800-88-1809

60-3-7725-4188 Selangor 60-4-537-9188 Penang

Indonesia

Jakarta 62-21-769-0525

Thailand

66-2-248-3140 Bangkok

1800-425-5071

91-80-2337-4567 Bangalore

Australia 1300-308-531

61-3-9797-0100 Melbourne 61-2-9476-9300 Sydney

Europe 00800-2426-8080

Germany Münich 49-89-12599-0 Hilden 49-2103-97-885-0 **Americas**

North America

Cincinnati

São Paulo

Milpitas

Irvine

Brazil

1-888-576-9668

0800-770-5355

1-513-742-8895

1-408-519-3898

1-949-789-7178

55-11-5592-5355

France

Paris 33-1-4119-4666

Italy Milano

Benelux & Nordics Breda 31-76-5233-100

39-02-9544-961

UK

Reading 44-0118-929-4540

Poland

48-22-33-23-740/741 Warsaw

8-800-555-01-50 Russia

Moscow 7-495-232-1692

